


Nylon Web Slings

PROPERTIES

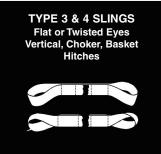
- Resistant to alkalies
- Untreated—approx. 6% stretch, treated approx. 10% stretch at rated capacity

- Temperature limit is 180°F
- Contains red warning yarns
- Subject to damage by sharp edges

Ratings based on straight pin diameter one-half the sling width.



TYPE 2 S Basket & Vertica Two Triang	al Hitches Only





Web	RATED CAPACITIES IN LBS.			
Width	Vertical	Choker	Basket	
	S	INGLE PLY SLIN	GS	
2″ 3″	3,200 4,700	2,560 3,760	6,400 9,400	
4″ 6"	6,200 9,300	4,960 7,440	12,400 18,600	
8"	12,800	10,240	25,600	
10" 12"	16,000 19,200	12,800 15,360	32,000 38,400	
		NGS WITH STEE	,	
2″	6,200	4,960	12,400	
3″ 4″	8,800 11,000	7,000	17,600	
6"	16,500	8,800 13,200	22,000 33,000	
8"	22,750	18,200	45,500	
		INGLE PLY SLIN		
2″ 3″	3,200 4,700		6,400 9,400	
4″ 6"	6,200 9,300		12,400 18,600	
8" 10"	12,800 16,000		25,600 32,000	
12"	19,200		38,400	
	TWO PLY SLI	NGS WITH STEE	I HARDWARE	
2″	6,200		12,400	
3″ 4″	8,800 11,000		17,600 22,000	
6" 8"	16,500 22,750		33,000	
0		 Ingle Ply Slin	45,500 GS	
1″ 2″	1,600	1,280	3,200	
3″	3,200 4,700	2,560 3,760	6,400 9,400	
4″ 6"	6,200 9.300	4,960 7,440	12,400 18,600	
8"	12,800	10,240	25,600	
		TWO PLY SLING		
1″ 2″	3,100 6,200	2,480 4,960	6,200 12,400	
3″ 4″	8,800 11,000	7,000 8,800	17,600 22,000	
6"	16,500	13,200	33,000	
8"	22,700 S i	18,200 INGLE PLY SLIN	45,500 GS	
1″	3,200	2,560	6,400	
2″ 3″	6,200 9,400	4,960 7,520	12,400 18,800	
6"	12,400	9,920	24,800	
U	18,600	14,880	37,200	
1″	TWO PLY SLINGS			
2″	6,200 12,400	4,960 9,200	12,400 24,800	
3″ 4″	17,600 22,000	14,000 17,600	35,200 44,000	
6"	33,000	26,400	66,000	



Can fail if damaged, misused or overloaded. Inspect before use. Use only if trained. Do not exceed rated capacity. Protect sling from contact with edges. Avoid exposure to acid, alkali, sunlight and temperature over 180°F. DEATH or INJURY can occur from improper use or maintenance.



Nylon Web Slings

Basic Sling Types

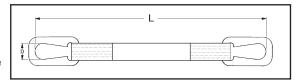
Hitches

Choker

Basket

Type 1

The Web Fitting functions both as a triangle and choker. No more need to position the sling before choking the load. Fits larger crane hooks than TC and TT sling fittings.





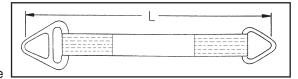
Vertical







Slings with a triangle on one end and with a slotted triangle (the choker) on the other end. Choice of lightweight aluminum or durable steel fittings.



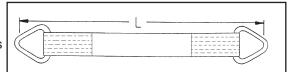






Type 2 **TT Slings**

Slings with a triangle at both ends. Used in vertical and basket hitches only. Choice of lightweight aluminum or durable steel fittings.








Type 3 **EE Slings**

Slings with an eye at both ends. Choice of straight or tapered eyes (tapered eyes are standard for 3" web-width and up).









EE Slings Type 4

Same basic type as Type 3 but eyes are twisted to a right angle to the sling body.

(Tapered eyes are standard for 2" web-width and up).

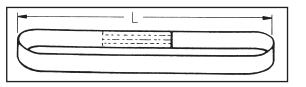








Endless slings, sometimes also referred to as grommet slings. The most versatile sling.

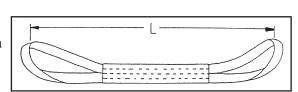






Type 6 **RE Slings**

Return eye sling, also referred to as reversed eye sling. Sling body is formed by 2 parts of webbing sewn side by side using a cordura tube which protects not only the sling edges, but the entire sling body.







Can fail if damaged, misused or overloaded. Inspect before use. Use only if trained. Do not exceed rated capacity. Protect sling from contact with edges. Avoid exposure to acid, alkali, sunlight and temperature over 180°F. DEATH or INJURY can occur from improper use or maintenance.

WARNING